

May 6, 2025

RBC GLOBAL INVESTMENT SOLUTIONS

RBC Solactive Brookfield Infrastructure Partners AR 2.2 Index Callable Contingent Yield 12.30% Securities (CAD), Series 2463 Non-Principal Protected Security

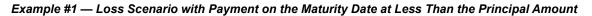
7.0 year term	the Sc Infras	rmance linked to plactive Brookfield tructure Partners AR 2.2 Index	Potential coupon p mor	p.a. paid	70% protection barrier level	Callable quarterly at 105% of Initial Index Level starting on February 2, 2026	
Fundserv		Subscriptions Clos	e	Issue Da	ite	Maturity Date	
RBC12905	on or about May 16		5, 2025 May 20, 2025		2025	May 20, 2032	
KEY TERMS							
Issuer:	Royal Bank of Canada						
Issuer Credit Ratings:	Moody's: Aa1; S&P: AA-; DBRS: AA						
Currency:	CAD						
Minimum Investment:	50 Securities or \$5,000.						
Term:	Approximately 7.0 years						
Principal at Risk:	The Securities are not principal protected.						
Underlying Index:	The return on the Securities is linked to the performance of the Solactive Brookfield Infrastructure Partners AR 2.2 Index (the " Underlying Index "). The Underlying Index is an adjusted return index that aims to track the gross total return performance of the Solactive Brookfield Infrastructure Partners GTR Index (the " Target Index "), subject to a reduction of a synthetic dividend of 2.2 index points per annum (the " Adjusted Return Factor "). The only constituent securities in the Target Index are the limited partnership units of Brookfield Infrastructure Partners L.P. (the " Constituent Securities " and the " Constituent Securities Issuer ", respectively). For the avoidance of doubt, the return on the Securities is linked to the Underlying Index and is not linked to the Target Index or the Constituent Securities. The Closing Level on May 1, 2025 was 41.42. The Adjusted Return Factor divided by the Closing Level was therefore equal to 5.3114% on May 1, 2025. If an Autocall Redemption Event does not occur, over the term of the Securities the sum of the Adjusted Return Factor will be approximately 15.4 index points, representing 37.1801% of the Closing Level on May 1, 2025, the annual dividend yield on the Target Index was 5.482%, representing an aggregate dividend yield of approximately 45.294% compounded annually over the term of the Securities, on the assumption that the dividend yield remains constant.						
Issue Date:	May 20, 2025.						
Initial Index Level:	The Closing Level as published by the Index Sponsor on the Initial Valuation Date.						
Initial Valuation Date:	May 1, 20)25.					

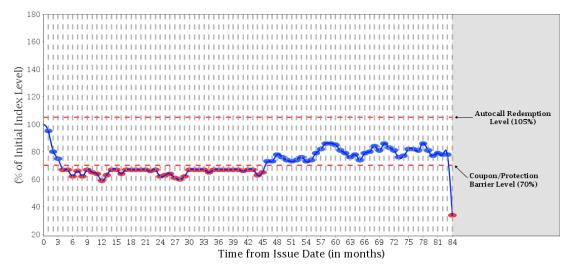
A final base shelf prospectus containing important information relating to the securities described in this document has been filed with the securities regulatory authorities in each of the provinces and territories of Canada. The final base shelf prospectus, any applicable shelf prospectus supplement, the Pricing Supplement and any amendment to such documents are accessible through SEDAR+ at www.sedarplus.com. Copies of the documents may also be obtained from www.rbcnotes.com. This document does not provide full disclosure of all material facts relating to the securities offered. Investors should read the final base shelf prospectus, any applicable shelf prospectus supplement, the Pricing Supplement and any amendment to such documents for disclosure of those facts, especially risk factors relating to the securities offered, before making an investment decision.

Protection Barrier Level:	70.00% of the Initial Index Level.					
Coupon Barrier Level:	70.00% of the Initial Index Level.					
Final Index Level:	The Closing Level as published by the Index Sponsor on the Final Valuation Date.					
Final Valuation Date:	May 3, 2032.					
Closing Level:	The official closing level of the Underlying Index as announced by the Index Sponsor for the relevant date, as determined by the Calculation Agent.					
Maturity Date:	May 20, 2032.					
Observation Dates:	The dates set out below under the heading "Observation Dates", provided that if any Observation Date is no an Exchange Day, such Observation Date will be the next following day that is an Exchange Day, subject to the occurrence of an Extraordinary Event.					
Interest Payment Dates:	The dates set out below under the heading "Interest Payment Dates", subject to the occurrence of an Extraordinary Event, and provided that (i) the Securities are not redeemed by the Bank as described below and (ii) if any Interest Payment Date is not a Business Day, such Interest Payment Date will be the first following day that is a Business Day. For greater certainty, the final Interest Payment, if any, will be made the earlier of the Autocall Redemption Date, if any, and the Maturity Date.					
Interest Payments:	Interest payments, if any, on the Securities will be payable in arrears on each Interest Payment Date at a fixed interest rate of 1.0250% for each monthly period ending on an Interest Payment Date (an "Interest Period") in which a Digital Payout Event occurs.					
	If a Digital Payout Event does not occur on an Observation Date, no interest will be payable for the relevant Interest Period.					
Digital Payout Event:	If the Closing Level is greater than or equal to the O Digital Payout Event will occur.	Coupon Barrier Level on the relevant Observation Date, a				
Autocall Redemption Event:	If the Closing Level on an Observation Date immed than or equal to 105.00% of the Initial Index Level Redemption Event will occur.	liately preceding an Autocall Redemption Date is greater (the " Autocall Redemption Level "), an Autocall				
	equal to the Principal Amount thereof (the "Autoca	on Event, the Securities will be redeemed for an amount Il Redemption Amount ") on the applicable Autocall mption Amount, an Interest Payment will be paid on the				
Autocall Redemption Dates:		all Redemption Dates", subject to the occurrence of an all Redemption Date is not a Business Day, such Autocall is a Business Day.				
Payment at Maturity:	If the Securities have not been previously redeeme Redemption Amount ") for each Security will be:	d, the amount payable on the Maturity Date (the " Final				
	(a) if the Final Index Level is greater than or equal to the Protection Barrier Level, \$100.00; or					
	(b) if the Final Index Level is less than the Protection Barrier Level, an amount equal to the Index Return, but in any event not less than \$1.00.					
Index Return:	\$100.00 × (X _f / X _i),					
	where:					
	"X _f " means the Final Index Level, and					
	"Xi" means the Initial Index Level.					
Secondary Market:	Fundserv, RBC12905					
	Generally, to be effective on a Business Day, a redemption request will need to be initiated by 2:00 p.m. (Toronto time) on that Business Day (or such other time as may be established by Fundserv). Any request received after such time will be deemed to be a request sent and received on the next following Business Day.					
Early Trading Charge Schedule:	If Sold Within the Following No. of Days from the Issue Date	Early Trading Charge (% of Principal Amount)				
	1 - 30 days	3.50%				
	31 - 60 days	2.25%				
	61 - 90 days	1.00%				
	Thereafter	Nil				

SAMPLE CALCULATIONS

The following examples show how the return on the Securities would be calculated under different scenarios. These examples are included for illustration purposes only. The performance of the Underlying Index used in the examples is not an estimate or forecast of the performance of the Underlying Index or the Securities. The actual performance of the Underlying Index and the Securities will be different from these examples and the differences may be material. All examples below assume that a holder of the Securities has purchased Securities with an aggregate Principal Amount of \$100.00 and that no Extraordinary Event has occurred. For convenience, each vertical line in the charts below represents both a hypothetical Observation Date and the next succeeding Interest Payment Date. Where applicable, dollar amounts shown below are rounded to the nearest whole cent for ease of reading, but the amount(s) payable to an investor per Security may reflect more decimal places.





- Indicates Observation Dates on which the Coupon Barrier Level is breached; therefore no Interest Payment will occur on the related Interest Payment Date.
- Indicates Observation Dates on which there is a Digital Payout Event; therefore an Interest Payment will occur on the related Interest Payment Date.
- Solactive Brookfield Infrastructure Partners AR 2.2 Index

In this scenario, the Closing Level is below the Autocall Redemption Level on all Observation Dates, so the Securities would not be redeemed before the Maturity Date. The Closing Level is at or above the Coupon Barrier Level on 41 of the 84 Observation Dates. On the Final Valuation Date, the Final Index Level is below the Protection Barrier Level.

(i) Interest Payments

Digital Payout Events occur on 41 of the 84 Observation Dates. Therefore, an Interest Payment would be payable for 41 Interest Periods on the applicable Interest Payment Date, for total Interest Payments of:

Principal Amount of Securities × 1.0250% per Interest Period × 41 Interest Periods

(ii) Final Redemption Amount

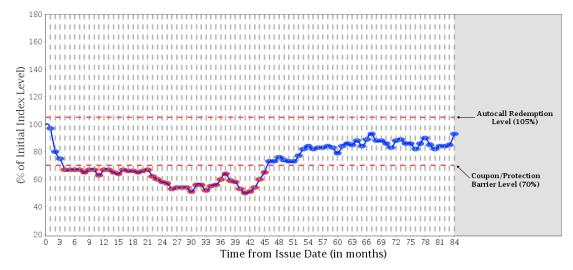
In this example, the Initial Index Level (X_i) is 41.42 and the Final Index Level (X_f) is 14.50. Therefore, the Final Redemption Amount is as follows:

Therefore, the total amounts payable per Security from the Issue Date to the Maturity Date are:

- (a) Total Interest Payments: \$42.03
- (b) Final Redemption Amount: \$35.01
- (c) Total amount paid over the term of the Securities: \$77.04

The equivalent annually compounded rate of return in this example is -3.66%.

Example #2 — Gain Scenario with Payment on the Maturity Date at the Principal Amount



- Indicates Observation Dates on which the Coupon Barrier Level is breached; therefore no Interest Payment will occur on the related Interest Payment Date.
- Indicates Observation Dates on which there is a Digital Payout Event; therefore an Interest Payment will occur on the related Interest Payment Date.
- Solactive Brookfield Infrastructure Partners AR 2.2 Index

In this scenario, the Closing Level is below the Autocall Redemption Level on all Observation Dates so the Securities would not be redeemed before the Maturity Date. The Closing Level is at or above the Coupon Barrier Level on 42 of the 84 Observation Dates. On the Final Valuation Date, the Final Index Level is at or above the Protection Barrier Level.

(i) Interest Payments

Digital Payout Events occur on 42 of the 84 Observation Dates. Therefore, an Interest Payment would be payable for 42 Interest Periods on the applicable Interest Payment Date, for total Interest Payments of:

Principal Amount of Securities × 1.0250% per Interest Period × 42 Interest Periods

 $100.00 \times 1.0250\% \times 42 = 43.05$

(ii) Final Redemption Amount

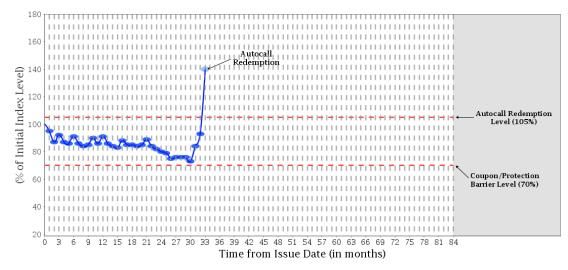
In this example, the Final Index Level is greater than or equal to the Protection Barrier Level. Therefore, the Final Redemption Amount is \$100.00.

Therefore, the total amounts payable per Security from the Issue Date to the Maturity Date are:

- (a) Total Interest Payments: \$43.05
- (b) Final Redemption Amount: \$100.00
- (c) Total amount paid over the term of the Securities: \$143.05

The equivalent annually compounded rate of return in this example is 5.25%.

Example #3 — Gain Scenario with Autocall Redemption Event



- Indicates Observation Date on which the Autocall Redemption Level is exceeded.
- Indicates Observation Dates on which there is a Digital Payout Event; therefore an Interest Payment will occur on the related Interest Payment Date.
- Solactive Brookfield Infrastructure Partners AR 2.2 Index

In this scenario, the Closing Level is at or above the Autocall Redemption Level on the Observation Date that falls 33 months into the term of the Securities. This would constitute an Autocall Redemption Event and the Bank would redeem the Securities on the next succeeding Autocall Redemption Date. The Closing Level is at or above the Coupon Barrier Level on 33 Observation Dates prior to the Autocall Redemption Date.

(i) Interest Payments

Digital Payout Events occur on each of the 33 Observation Dates. Therefore, an Interest Payment would be payable for each Interest Period on the applicable Interest Payment Date (including on the Autocall Redemption Date), for total Interest Payments of:

Principal Amount of Securities × 1.0250% per Interest Period × 33 Interest Periods \$100.00 × 1.0250% × 33 = \$33.83

(ii) Autocall Redemption Amount

The Autocall Redemption Amount per Security is equal to \$100.00.

Therefore, the total amounts payable per Security from the Issue Date to the Autocall Redemption Date are:

- (a) Total Interest Payments: \$33.83
- (b) Autocall Redemption Amount: \$100.00
- (c) Total amount paid over the term of the Securities: \$133.83

The equivalent annually compounded rate of return in this example is 11.18%.

INFORMATION REGARDING THE OBSERVATION DATES, INTEREST PAYMENT DATES AND AUTOCALL REDEMPTION DATES:

Observation Dates	Interest Payment Dates	Autocall Redemption Date
June 2, 2025	June 5, 2025	-
July 2, 2025	July 7, 2025	-
August 1, 2025	August 7, 2025	-
September 2, 2025	September 5, 2025	-
October 1, 2025	October 6, 2025	-
November 3, 2025	November 6, 2025	-
December 1, 2025	December 4, 2025	-
January 2, 2026	January 7, 2026	-
February 2, 2026	February 5, 2026	February 5, 2026
March 2, 2026	March 5, 2026	-
April 1, 2026	April 7, 2026	-
May 1, 2026	May 6, 2026	May 6, 2026
June 1, 2026	June 4, 2026	-
July 2, 2026	July 7, 2026	-
August 4, 2026	August 7, 2026	August 7, 2026
September 1, 2026	September 4, 2026	
October 1, 2026	October 6, 2026	-
November 2, 2026	November 5, 2026	November 5, 2026
December 1, 2026	December 4, 2026	-
January 4, 2027	January 7, 2027	
February 1, 2027	February 4, 2027	February 4, 2027
March 1, 2027	March 4, 2027	-
April 1, 2027	April 6, 2027	
May 3, 2027	May 6, 2027	May 6, 2027
June 1, 2027	June 4, 2027	-
July 2, 2027	July 7, 2027	
August 3, 2027	August 6, 2027	August 6, 2027
September 1, 2027	September 7, 2027	-
October 1, 2027	October 6, 2027	-
November 1, 2027	November 4, 2027	November 4, 2027
December 1, 2027	December 6, 2027	-
January 4, 2028	January 7, 2028	
February 1, 2028	February 4, 2028	February 4, 2028
March 1, 2028	March 6, 2028	-
April 3, 2028	April 6, 2028	
May 1, 2028	May 4, 2028	May 4, 2028
June 1, 2028	June 6, 2028	-
July 4, 2028	July 7, 2028	-
August 1, 2028	August 4, 2028	August 4, 2028
September 1, 2028	September 7, 2028	-
October 2, 2028	October 5, 2028	-
November 1, 2028	November 6, 2028	November 6, 2028
December 1, 2028	December 6, 2028	-
January 2, 2029	January 5, 2029	_
February 1, 2029	February 6, 2029	February 6, 2029
. Obidaiy 1, 2020	1 Oblidary 0, 2020	1 Cordary 0, 2020

April 2, 2029	April 5, 2029	-
May 1, 2029	May 4, 2029	May 4, 2029
June 1, 2029	June 6, 2029	-
July 3, 2029	July 6, 2029	-
August 1, 2029	August 7, 2029	August 7, 2029
September 4, 2029	September 7, 2029	-
October 1, 2029	October 4, 2029	-
November 1, 2029	November 6, 2029	November 6, 2029
December 3, 2029	December 6, 2029	-
January 2, 2030	January 7, 2030	-
February 1, 2030	February 6, 2030	February 6, 2030
March 1, 2030	March 6, 2030	-
April 1, 2030	April 4, 2030	-
May 1, 2030	May 6, 2030	May 6, 2030
June 3, 2030	June 6, 2030	-
July 2, 2030	July 5, 2030	-
August 1, 2030	August 7, 2030	August 7, 2030
September 3, 2030	September 6, 2030	-
October 1, 2030	October 4, 2030	-
November 1, 2030	November 6, 2030	November 6, 2030
December 2, 2030	December 5, 2030	-
January 2, 2031	January 7, 2031	-
February 3, 2031	February 6, 2031	February 6, 2031
March 3, 2031	March 6, 2031	-
April 1, 2031	April 4, 2031	-
May 1, 2031	May 6, 2031	May 6, 2031
June 2, 2031	June 5, 2031	-
July 2, 2031	July 7, 2031	-
August 1, 2031	August 7, 2031	August 7, 2031
September 2, 2031	September 5, 2031	-
October 1, 2031	October 6, 2031	-
November 3, 2031	November 6, 2031	November 6, 2031
December 1, 2031	December 4, 2031	-
January 2, 2032	January 7, 2032	-
February 2, 2032	February 5, 2032	February 5, 2032
March 1, 2032	March 4, 2032	-
April 1, 2032	April 6, 2032	-
May 3, 2032	May 20, 2032	-

The Underlying Index is calculated and published by Solactive AG ("Solactive"), and the name "Solactive" is a registered trademark of Solactive. The Underlying Index has been licensed for use by the Bank in connection with the Securities. The Securities are not sponsored, promoted, sold or supported in any other manner by Solactive and Solactive makes no representation or warranty, express or implied, regarding the advisability of investing in securities generally or the Securities in particular. Solactive does not guarantee the accuracy or completeness of the Underlying Index or the Target Index, any data included therein, or any data from which it is derived, nor has any liability for any errors, omissions, or interruptions therein.

All capitalized terms unless otherwise defined have the meanings ascribed to them in the Pricing Supplement.

Clients should evaluate the financial, market, legal, regulatory, credit, tax and accounting risks and consequences of the proposal before entering into any transaction, or purchasing any instrument. Clients should evaluate such risks and consequences independently of Royal Bank of Canada and the Dealers, RBC Dominion Securities Inc. ("**RBC DS**") and Wellington-Altus Private Wealth Inc., respectively. RBC DS is a wholly-owned subsidiary of the Bank. Consequently, the Bank is a related and connected issuer of RBC DS within the meaning of applicable securities legislation.

The Securities will not constitute deposits insured under the Canada Deposit Insurance Corporation Act or any other deposit insurance regime. The Securities are not fixed income securities and are not designed to be alternatives to fixed income or money market instruments.

An investment in the Securities involves risks. None of Royal Bank of Canada, the Dealers or any of their respective affiliates, associates, or any other person or entity guarantees that holders of Securities will receive an amount equal to their original investment in the Securities or guarantees that any return will be paid on the Securities (subject to the minimum amount payable at maturity of \$1.00 per Security) at or prior to maturity of the Securities. See "Risk Factors" in the base shelf prospectus and "Risk Factors" in the Principal Supplement. Since the Securities are not principal protected and the Principal Amount will be at risk, you could lose substantially all of your investment.

[®] Registered trademark of Royal Bank of Canada



