

RBC Solactive Canada Energy Select 65 AR Index Callable Contingent Yield 9.39% Securities (CAD), Series 1999 Non-Principal Protected Security

7.0 year term	Canada Potent	ial 9.39% n p.a. paid onthly	75% protection barrier level	Callable semi- annually at 100% of Initial Index Level
Subscriptions Closeon or about December 13, 2024FUNDSERV RBC12092Autocall Observation DatesDecember 16, 2025 and semi-annually thereafter	KEY TERMS Issuer: Issuer Credit Ratings: Currency: Minimum Investment: Term: Principal at Risk: Underlying Index:	CAD 50 Securities or 9 Approximately 7. The Securities an The return on th Canada Energy Underlying Index return performar "Target Index"), points per annur doubt, the retur is not linked to 1 was 1,589.45. Th therefore equal Redemption Eve the Adjusted R representing 28.0 calculation of the paid on the con reinvested across November 29, 2 3.867%, represe compounded ant	&P: AA-; DBRS: AA \$5,000	Aderlying Index"). The his to track the gross total gy Select Index TR (the etic dividend of 65 index . For the avoidance of e Underlying Index and el on November 29, 2024 by the Closing Level was 2024. If an Autocall the Securities the sum of tely 455 index points, rember 29, 2024. For the ends or other distributions dex are assumed to be the Target Index. As of n the Target Index was f approximately 30.420%
This summary is qualified in its entirety by a pricing supplement (the " Pricing Supplement ") and the base shelf prospectus dated March 15, 2024. www.rbcnotes.com	Issue Date: Initial Index Level: Initial Valuation Date: Protection Barrier Level:	Date.	el as published by the Index Sponso 024.	or on the Initial Valuation

A final base shelf prospectus containing important information relating to the securities described in this document has been filed with the securities regulatory authorities in each of the provinces and territories of Canada. The final base shelf prospectus, any applicable shelf prospectus supplement, the Pricing Supplement and any amendment to such documents are accessible through SEDAR+ at www.sedarplus.com. Copies of the documents may also be obtained from www.rbcnotes.com. This document does not provide full disclosure of all material facts relating to the securities offered. Investors should read the final base shelf prospectus, any applicable shelf prospectus, any applicable shelf prospectus, any applicable shelf prospectus, any applicable shelf prospectus supplement, the Pricing Supplement and any amendment to such documents for disclosure of those facts, especially risk factors relating to the securities offered, before making an investment decision.

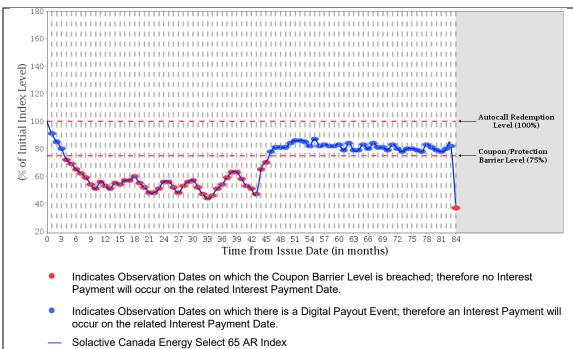
KEY TERMS CONTIN	IUED		
Coupon Barrier Level:	75.00% of the Initial Index Level.		
Final Index Level:	The Closing Level as published by the Index Sponsor on the Final Valuation Date.		
Final Valuation Date:	December 16, 2031.		
Closing Level:	The official closing level of the Underlying Index as announced by the Index Sponsor for the relevant date, as determined the Calculation Agent.		
Maturity Date:	December 19, 2031.		
Observation Dates:	The dates set out below under the heading "Observation Dates", provided that if any Observation Date is not an Exchange Day, such Observation Date will be the next following day that is an Exchange Day, subject to the occurrence of a Extraordinary Event.		
Interest Payment Dates:	The dates set out below under the heading "Interest Payment Dates", subject to the occurrence of an Extraordinary Ever and provided that (i) the Securities are not redeemed by the Bank as described below, and (ii) if any Interest Payment Date not a Business Day, such Interest Payment Date will be the first following day that is a Business Day. For greater certaint the final Interest Payment, if any, will be made on the earlier of the Autocall Redemption Date (defined below), if any, and the Maturity Date.		
Interest Payments:	Interest payments, if any, on the Securities will be payable in arrears on each Interest Payment Date at a fixed interest rate of 0.7825% for each monthly period ending on an Interest Payment Date (an " Interest Period ") in which a Digital Payout Ever occurs.		
	If a Digital Payout Event does not occur on an Observation Date, no interest will be payable for the relevant Interest Period.		
Digital Payout Event:	If the Closing Level is greater than or equal to the Coupon Barrier Level on the relevant Observation Date, a Digital Payou Event will occur.		
Autocall Redemption Event:	If the Closing Level on an Observation Date immediately preceding an Autocall Redemption Date is greater than or equal to 100.00% of the Initial Index Level (the "Autocall Redemption Level"), an Autocall Redemption Event will occur.		
	Following the occurrence of an Autocall Redemption Event, the Securities will be redeemed for an amount equal to the Principal Amount thereof (the "Autocall Redemption Amount") on the applicable Autocall Redemption Date. In addition the Autocall Redemption Amount, an Interest Payment will be paid on the Autocall Redemption Date.		
Autocall Redemption Dates:	The dates set out below under the heading "Autocall Redemption Dates", subject to the occurrence of an Extraordinary Ever and provided that if any Autocall Redemption Date is not a Business Day, such Autocall Redemption Date will be the firs following day that is a Business Day.		
Payment at Maturity:	If the Securities have not been previously redeemed, the amount payable on the Maturity Date (the "Final Redemption Amount") for each Security will be:		
	(a) if the Final Index Level is greater than or equal to the Protection Barrier Level, \$100.00; or		
	(b) if the Final Index Level is less than the Protection Barrier Level, an amount equal to the Index Return, but in an event not less than \$1.00.		
Index Return:	\$100.00 × (X _f / X _i),		
	where:		
	"X _f " means the Final Index Level, and		
	"Xi" means the Initial Index Level.		
Secondary Market:	Fundserv, RBC12092		
	Generally, to be effective on a Business Day, a redemption request will need to be initiated by 2:00 p.m. (Toronto time) of that Business Day (or such other time as may be established by Fundserv). Any request received after such time will be deemed to be a request sent and received on the next following Business Day.		
Early Trading Charge	If Sold Within the Following Early Trading Charge		
Schedule:	No. of Days from Issue Date (% of Principal Amount) 1 - 60 days 3.00%		
	61 - 120 days 2.00%		
	121 - 180 days 1.00%		
	Thereafter Nil		



Redemption Amount or Autocall Redemption Amount and Interest Payment:

Sample Calculations of Final The following examples show how the return on the Securities would be calculated under different scenarios. These examples are included for illustration purposes only. The performance of the Underlying Index used in the examples is not an estimate or forecast of the performance of the Underlying Index or the Securities. The actual performance of the Underlying Index and the Securities will be different from these examples and the differences may be material. All examples below assume that a holder of the Securities has purchased Securities with an aggregate Principal Amount of \$100.00 and that no Extraordinary Event has occurred. For convenience, each vertical line in the charts below represents both a hypothetical Observation Date and the next succeeding Interest Payment Date. Where applicable, dollar amounts shown below are rounded to the nearest whole cent for ease of reading, but the amount(s) payable to an investor per Security may reflect more decimal places.

Example #1 — Loss Scenario with Payment on the Maturity Date at Less Than the Principal Amount



In this scenario, the Closing Level is below the Autocall Redemption Level on all Observation Dates so the Securities would not be redeemed before the Maturity Date. The Closing Level is at or above the Coupon Barrier Level on 41 of the 84 Observation Dates. On the Final Valuation Date, the Final Index Level is below the Protection Barrier Level.

(i) Interest Payments

Digital Payout Events occur on 41 of the 84 Observation Dates. Therefore, an Interest Payment would be payable for 41 Interest Periods on the applicable Interest Payment Date, for total Interest Payments of:

Principal Amount of Securities × 0.7825% per Interest Period × 41 Interest Periods

\$100.00 × 0.7825% × 41 = \$32.08

(ii) Final Redemption Amount

In this example, the Initial Index Level (Xi) is 1,589.45 and the Final Index Level (Xf) is 588.10. Therefore, the Final Redemption Amount is as follows:

\$100.00 × (588.10 / 1,589.45) = \$37.00

Therefore, the total amounts payable per Security from the Issue Date to the Maturity Date are:

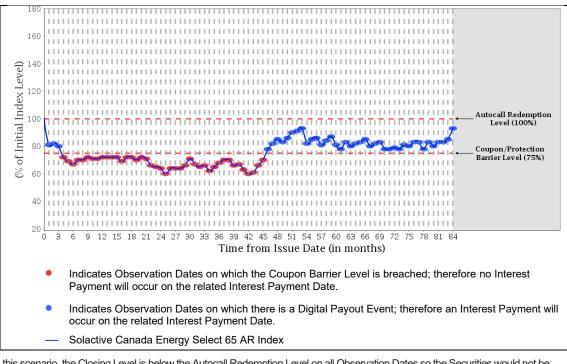
- (a) Total Interest Payments: \$32.08
- (b) Final Redemption Amount: \$37.00
- (c) Total amount paid over the term of the Securities: \$69.08

The equivalent annually compounded rate of return in this example is -5.15%.



Sample Calculations: (continued)

Example #2 — Gain Scenario with Payment on the Maturity Date at the Principal Amount



In this scenario, the Closing Level is below the Autocall Redemption Level on all Observation Dates so the Securities would not be redeemed before the Maturity Date. The Closing Level is at or above the Coupon Barrier Level on 42 of the 84 Observation Dates. On the Final Valuation Date, the Final Index Level is at or above the Protection Barrier Level.

(i) Interest Payments

Digital Payout Events occur on 42 of the 84 Observation Dates. Therefore, an Interest Payment would be payable for 42 Interest Periods on the applicable Interest Payment Date, for total Interest Payments of:

Principal Amount of Securities × 0.7825% per Interest Period × 42 Interest Periods

\$100.00 × 0.7825% × 42 = \$32.87

(ii) Final Redemption Amount

In this example, the Final Index Level is greater than or equal to the Protection Barrier Level. Therefore, the Final Redemption Amount is \$100.00.

Therefore, the total amounts payable per Security from the Issue Date to the Maturity Date are:

(a) Total Interest Payments: \$32.87

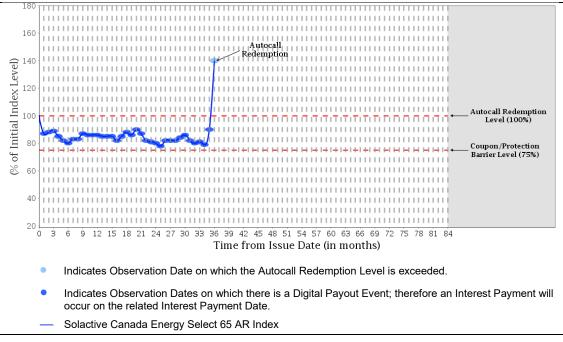
(b) Final Redemption Amount: \$100.00

(c) Total amount paid over the term of the Securities: \$132.87

The equivalent annually compounded rate of return in this example is 4.14%.



Sample Calculations: (continued)



In this scenario, the Closing Level is at or above the Autocall Redemption Level on the Observation Date that falls 36 months into the term of the Securities. This would constitute an Autocall Redemption Event and the Bank would redeem the Securities on the next succeeding Autocall Redemption Date. The Closing Level is at or above the Coupon Barrier Level on 36 Observation Dates prior to the Autocall Redemption Date.

(i) Interest Payments

Digital Payout Events occur on each of the 36 Observation Dates. Therefore, an Interest Payment would be payable for each Interest Period on the applicable Interest Payment Date (including on the Autocall Redemption Date), for total Interest Payments of:

Principal Amount of Securities × 0.7825% per Interest Period × 36 Interest Periods

\$100.00 × 0.7825% × 36 = \$28.17

(ii) Autocall Redemption Amount The Autocall Redemption Amount per Security is equal to \$100.00.

Therefore, the total amounts payable per Security from the Issue Date to the Autocall Redemption Date are:

(a) Total Interest Payments: \$28.17

(b) Autocall Redemption Amount: \$100.00

(c) Total amount paid over the term of the Securities: \$128.17

The equivalent annually compounded rate of return in this example is 8.62%.

Initial Estimated Value:

The initial estimated value of the Securities on or about the date of the Pricing Supplement was \$92.65 per Security, which is less than the price to the public and is not an indication of the actual profit to the Bank or its affiliates. The actual value of the Securities at any time will reflect many factors and may be less than this amount. The initial estimated value of the Securities is an estimate only and does not represent a minimum price at which the Bank, RBC DS or any of our affiliates would be willing to purchase the Securities in any secondary market. We describe our determination of the initial estimated value in more detail in the Pricing Supplement. Auto call Dedamation Dates

Information Regarding the **Observation Dates, Interes Payment Dates and Autoc Redemption Dates:**

e	Observation Dates	Interest Payment Dates	Autocall Redemption Dates
est	January 16, 2025	January 21, 2025	-
call —	February 18, 2025	February 21, 2025	-
	March 17, 2025	March 20, 2025	-
	April 16, 2025	April 22, 2025	-
	May 16, 2025	May 22, 2025	-
	June 16, 2025	June 19, 2025	-
	July 16, 2025	July 21, 2025	-
	August 18, 2025	August 21, 2025	-
	September 16, 2025	September 19, 2025	-
	October 16, 2025	October 21, 2025	-
	November 17, 2025	November 20, 2025	-
	December 16, 2025	December 19, 2025	December 19, 2025



January 16, 2026	January 21, 2026	-
February 17, 2026	February 20, 2026	-
March 16, 2026	March 19, 2026	-
April 16, 2026	April 21, 2026	-
May 19, 2026	May 22, 2026	-
June 16, 2026	June 19, 2026	June 19, 2026
July 16, 2026	July 21, 2026	-
August 17, 2026	August 20, 2026	-
September 16, 2026	September 21, 2026	-
October 16, 2026	October 21, 2026	-
November 16, 2026	November 19, 2026	
December 16, 2026	December 21, 2026	December 21, 2026
January 18, 2027	January 21, 2027	-
February 16, 2027	February 19, 2027	-
March 16, 2027	March 19, 2027	-
April 16, 2027	April 21, 2027	-
May 17, 2027	May 20, 2027	-
June 16, 2027	June 21, 2027	June 21, 2027
July 16, 2027	July 21, 2027	-
August 16, 2027	August 19, 2027	-
September 16, 2027	September 21, 2027	-
October 18, 2027	October 21, 2027	-
November 16, 2027	November 19, 2027	-
December 16, 2027	December 21, 2027	December 21, 2027
January 17, 2028	January 20, 2028	-
February 16, 2028	February 22, 2028	
March 16, 2028	March 21, 2028	-
April 17, 2028	April 20, 2028	
May 16, 2028	May 19, 2028	
June 16, 2028	June 21, 2028	June 21, 2028
July 17, 2028	July 20, 2028	-
August 16, 2028	August 21, 2028	
September 18, 2028	September 21, 2028	-
October 16, 2028	October 19, 2028	-
November 16, 2028	November 21, 2028	-
December 18, 2028	December 21, 2028	December 21, 2028
January 16, 2029	January 19, 2029	·
February 16, 2029	February 22, 2029	
March 16, 2029	March 21, 2029	
April 16, 2029	April 19, 2029	-
May 16, 2029	May 22, 2029	-
June 18, 2029	June 21, 2029	June 21, 2029
July 16, 2029	July 19, 2029	-
August 16, 2029	August 21, 2029	-
September 17, 2029	September 20, 2029	
October 16, 2029	October 19, 2029	
November 16, 2029	November 21, 2029	-
December 17, 2029	December 20, 2029	December 20, 2029
January 16, 2030	January 21, 2030	
February 19, 2030	February 22, 2030	-
March 18, 2030	March 21, 2030	
April 16, 2030	April 22, 2030	
May 16, 2030	May 22, 2030	-
June 17, 2030	June 20, 2030	June 20, 2030
July 16, 2030	July 19, 2030	-
August 16, 2030	August 21, 2030	
, laguet 10, 2000	, luguot 21, 2000	



September 16, 2030	September 19, 2030	-
October 16, 2030	October 21, 2030	-
November 18, 2030	November 21, 2030	-
December 16, 2030	December 19, 2030	December 19, 2030
January 16, 2031	January 21, 2031	-
February 18, 2031	February 21, 2031	-
March 17, 2031	March 20, 2031	-
April 16, 2031	April 21, 2031	-
May 16, 2031	May 22, 2031	-
June 16, 2031	June 19, 2031	June 19, 2031
July 16, 2031	July 21, 2031	-
August 18, 2031	August 21, 2031	-
September 16, 2031	September 19, 2031	-
October 16, 2031	October 21, 2031	-
November 17, 2031	November 20, 2031	-
December 16, 2031	December 19, 2031	-

The Underlying Index is calculated and published by Solactive AG ("**Solactive**"), and the name "**Solactive**" is a registered trademark of Solactive. The Underlying Index has been licensed for use by the Bank in connection with the Securities. The Securities are not sponsored, promoted, sold or supported in any other manner by Solactive and Solactive makes no representation or warranty, express or implied, regarding the advisability of investing in securities generally or the Securities in particular. Solactive does not guarantee the accuracy or completeness of the Underlying Index or the Target Index, any data included therein, or any data from which it is derived, nor has any liability for any errors, omissions, or interruptions therein.

All capitalized terms unless otherwise defined have the meanings ascribed to them in the Pricing Supplement.

Clients should evaluate the financial, market, legal, regulatory, credit, tax and accounting risks and consequences of the proposal before entering into any transaction, or purchasing any instrument. Clients should evaluate such risks and consequences independently of Royal Bank of Canada and the Dealers, RBC Dominion Securities Inc. ("**RBC DS**") and Wellington-Altus Private Wealth Inc., respectively. RBC DS is a wholly-owned subsidiary of the Bank. Consequently, the Bank is a related and connected issuer of RBC DS within the meaning of applicable securities legislation.

The Securities will not constitute deposits insured under the Canada Deposit Insurance Corporation Act or any other deposit insurance regime. The Securities are not fixed income securities and are not designed to be alternatives to fixed income or money market instruments.

An investment in the Securities involves risks. None of Royal Bank of Canada, the Dealers or any of their respective affiliates, associates, or any other person or entity guarantees that holders of Securities will receive an amount equal to their original investment in the Securities or guarantees that any return will be paid on the Securities (subject to the minimum amount payable at maturity of \$1.00 per Security) at or prior to maturity of the Securities. See "Risk Factors" in the base shelf prospectus and "Risk Factors" in the Pricing Supplement. Since the Securities are not principal protected and the Principal Amount will be at risk, you could lose substantially all of your investment.

® Registered trademark of Royal Bank of Canada

