

RBC GLOBAL INVESTMENT SOLUTIONS

RBC LiONS® Solactive Equal Weight Canada Bank 27 AR Index Linked Fixed 6.00% Securities (CAD), Series 54 Non-Principal Protected Security

75% barrier protection level

Performance linked to the Solactive Equal Weight Canada Bank 27 AR Index

\$6.00 coupon p.a. paid monthly

Subscriptions Close

On or about November 6, 2024

Fundserv

RBC11816

This summary is qualified in its entirety by a pricing supplement (the "**Pricing Supplement**") and the base shelf prospectus dated March 15, 2024.

www.rbcnotes.com

KEY TERMS

Issuer:	Royal Bank of Canada
Issuer Credit Ratings:	Moody's: Aa1; S&P: AA-; DBRS: AA
Currency:	CAD
Minimum Investment:	50 Securities or \$5,000
Term:	Approximately 5.0 years
Principal at Risk:	The Securities are not principal protected.
Underlying Index:	The return on the Securities is linked to the performance of the Solactive Equal Weight Canada Bank 27 AR Index (the "Underlying Index"). The Underlying Index is an adjusted return index that aims to track the gross total return performance of the Solactive Equal Weight Canada Banks Index (the "Target Index"), subject to reduction of a synthetic dividend of 27 index points per annum (the "Adjusted Return Factor"). For the avoidance of doubt, the return on the Securities is linked to the Underlying Index and is not linked to the Target Index. The Closing Level on October 11, 2024 was 504.35. The Adjusted Return Factor divided by the Closing Level was therefore equal to 5.3534% on October 11, 2024. Over the term of the Securities, the sum of the Adjusted Return Factor will be approximately 135 index points, representing 26.7671% of the Closing Level on October 11, 2024. For the calculation of the level of the Target Index, any dividends or other distributions paid on the constituent securities of the Target Index are assumed to be reinvested across all of the constituent securities of the Target Index. As of October 11, 2024, the annual dividend yield on the Target Index was 4.437%, representing an aggregate dividend yield of approximately 24.243% compounded annually over the term of the Securities, on the assumption that the dividend yield remains constant.
Issue Date:	November 14, 2024.
Initial Index Level:	The Closing Level as published by the Index Sponsor on the Initial Valuation Date.
Initial Valuation Date	November 7, 2024.
Final Index Level:	The Closing Level as published by the Index Sponsor on the Final Valuation Date.
Final Valuation Date:	November 7, 2029.

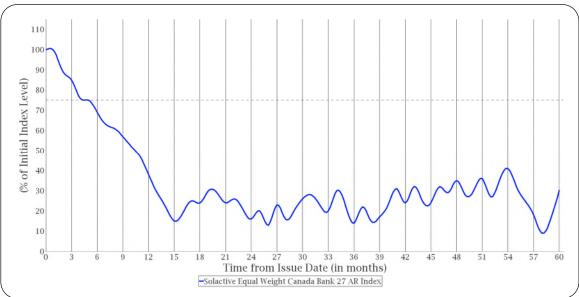
A final base shelf prospectus containing important information relating to the securities described in this document has been filed with the securities regulatory authorities in each of the provinces and territories of Canada. The final base shelf prospectus, any applicable shelf prospectus supplement, the Pricing Supplement and any amendment to such documents are accessible through SEDAR+ at www.sedarplus.com. Copies of the documents may also be obtained from www.rbcnotes.com. This document does not provide full disclosure of all material facts relating to the securities offered. Investors should read the final base shelf prospectus, any applicable shelf prospectus supplement, the Pricing Supplement and any amendment to such documents for disclosure of those facts, especially risk factors relating to the securities offered, before making an investment decision.

Protection Barrier Level:	75.00% of the Initial Index Level.				
Closing Level:	The official closing level of the Underlying Index as announced by the Index Sponsor for the relevant date, as determined by the Calculation Agent.				
Maturity Date:	November 13, 2029.				
Interest Payments:	Interest payments on the Securities will be payable in arrears on each Interest Payment Date at a fixed interest rate of 0.5000% for each monthly period ending on an Interest Payment Date (an "Interest Period"). The Interest Payments will not be contingent on or related to the performance of the Underlying Index.				
Interest Payment Dates:	The dates set out below under the heading "Interest Payment Dates", subject to the occurrence of an Extraordinary Event, and provided that if any Interest Payment Date is not a Business Day, such Interest Payment Date will be the first following day that is a Business Day.				
Payment at Maturity:	The amount payable on the Maturity Date (the "Redemption Amount") for each Security will be:				
	(a) if the Final Index Level is greater than or equal to the Protection Barrier Level, \$100.00; or				
	(b) if the Final Index Level is less than the Protection Barrier Level, an amount equal to $\$100.00 \times (Final Index Level / Initial Index Level)$, but in any event not less than $\$1.00$.				
	As a result, the Redemption Amount Redemption Amount will be paid in additi				
Early Trading Charge Schedule:			y Trading Charge Principal Amount)		
	1 – 45 days		3.00%		
	46 – 90 days		2.75%		
	91 – 135 days	91 – 135 days 2.50%			
	136 – 180 days	2.00%			
	181 – 225 days	1.50%			
	226 – 270 days	1.00%			
	Thereafter		Nil		
Constituents of Target Index:	Target Index	Constituent (shares of)	Ticker		
	Solactive Equal Weight Canada Banks Index	Bank of Montreal	TSX: BMO		
		National Bank of Canada	TSX: NA		
		The Bank of Nova Scotia	TSX: BNS		
		Royal Bank of Canada	TSX: RY		
		Canadian Imperial Bank of Commerc	e TSX: CM		
		The Toronto-Dominion Bank	TSX: TD		
Secondary Market:	Fundserv, RBC11816				
	Generally, to be effective on a Business Day, a redemption request will need to be initiated by 2:00 p.m. (Toronto time) on that Business Day (or such other time as may be established by Fundserv). Any request received after such time will be deemed to be a request sent and received on the next following Business Day.				



Sample Calculations of Redemption Amount and Interest Payments: The following examples show how the return on the Securities would be calculated under different scenarios. These examples are included for illustration purposes only. The performance of the Underlying Index used in the examples is not an estimate or forecast of the performance of the Underlying Index or the Securities. The actual performance of the Underlying Index and the Securities will be different from these examples and the differences may be material. All examples assume that a holder of the Securities has purchased Securities with an aggregate Principal Amount of \$100 and that no Extraordinary Event has occurred. Where applicable, dollar amounts are rounded to the nearest whole cent.

Example #1 — Underlying Index Significantly Decreases With Payment on the Maturity Date Less Than the Principal Amount



In this scenario, on the Final Valuation Date, the Final Index Level is below the Protection Barrier Level. The Underlying Index has an Initial Index Level of 504.35 and a Final Index Level of 151.30. Therefore, the Redemption Amount would be calculated as follows:

Principal Amount of Securities \times (Final Index Level / Initial Index Level) $\$100.00 \times (151.30 / 504.35) = \30.00

Since the monthly coupon of \$0.5000 per Security is not contingent on or related to the performance of the Underlying Index, the total Interest Payments made during the term of the Securities are as follows:

Principal Amount of Securities \times 0.5000% per Interest Period \times 60 Interest Periods $\$100\times0.5000\%\times60=\30.00

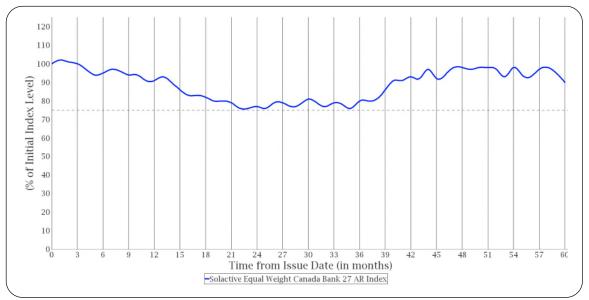
Therefore, the total amounts payable to the holder of a Security during the 60-month period from the Issue Date to the Maturity Date are:

- (a) Redemption Amount: \$30.00
- (b) Total Interest Payments made: \$30.00
- (c) Total amount paid over the term of the Securities: \$60.00

The equivalent annually compounded rate of return in this example is -9.71%.



Example #2 — Underlying Index Slightly Decreases With Payment on the Maturity Date Equal to the Principal Amount



In this scenario, on the Final Valuation Date, the Final Index Level is above the Protection Barrier Level. Therefore, the Redemption Amount would be equal to \$100.00.

Since the monthly coupon of \$0.5000 per Security is not contingent on or related to the performance of the Underlying Index, the total Interest Payments made during the term of the Securities are as follows:

Principal Amount of Securities
$$\times$$
 0.5000% per Interest Period \times 60 Interest Periods $\$100\times0.5000\%\times60=\30.00

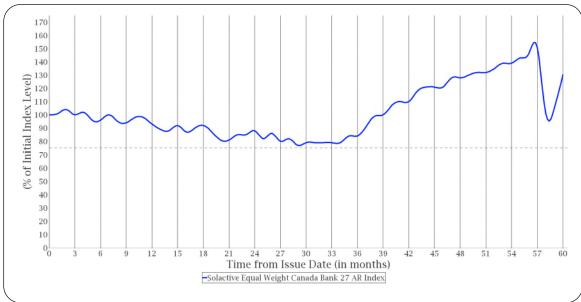
Therefore, the total amounts payable to the holder of a Security during the 60-month period from the Issue Date to the Maturity Date are:

- (a) Redemption Amount: \$100.00
- (b) Total Interest Payments made on Interest Payment Dates: \$30.00
- (c) Total amount paid over the term of the Securities: \$130.00

The equivalent annually compounded rate of return in this example is 5.39%.



Example #3 — Underlying Index Increases With Payment on the Maturity Date Equal to the Principal Amount



In this scenario, on the Final Valuation Date, the Final Index Level is above the Protection Barrier Level. Therefore, the Redemption Amount would be equal to \$100.00.

Since the monthly coupon of \$0.5000 per Security is not contingent on or related to the performance of the Underlying Index, the total Interest Payments made during the term of the Securities are as follows:

Principal Amount of Securities \times 0.5000% per Interest Period \times 60 Interest Periods $\$100\times0.5000\%\times60=\30.00

Therefore, the total amounts payable to the holder of a Security during the 60-month period from the Issue Date to the Maturity Date are:

(a) Redemption Amount: \$100.00

(b) Total Interest Payments made on Interest Payment Dates: \$30.00

(c) Total amount paid over the term of the Securities: \$130.00

The equivalent annually compounded rate of return in this example is 5.39%.



Initial Estimated Value:

The initial estimated value of the Securities on or about the date of the Pricing Supplement was \$96.17 per Security, which is less than the price to the public and is not an indication of the actual profit to the Bank or its affiliates. The actual value of the Securities at any time will reflect many factors and may be less than this amount. The initial estimated value of the Securities is an estimate only and does not represent a minimum price at which the Bank, RBC DS or any of our affiliates would be willing to purchase the Securities in any secondary market. We describe our determination of the initial estimated value in more detail in the Pricing Supplement.

Information Regarding the Interest Payment Dates:

Interest Payment Dates
December 16, 2024
January 14, 2025
February 14, 2025
March 14, 2025
April 14, 2025
May 14, 2025
June 16, 2025
July 14, 2025
August 14, 2025
September 15, 2025
October 14, 2025
November 14, 2025
December 15, 2025
January 14, 2026
February 17, 2026
March 16, 2026
April 14, 2026
May 14, 2026
June 15, 2026
July 14, 2026
August 14, 2026
September 14, 2026
October 14, 2026
November 16, 2026
December 14, 2026
January 14, 2027
February 16, 2027
March 15, 2027
April 14, 2027
May 14, 2027
June 14, 2027
July 14, 2027
August 16, 2027
September 14, 2027



October 14, 2027
November 15, 2027
December 14, 2027
January 14, 2028
February 14, 2028
March 14, 2028
April 17, 2028
May 15, 2028
June 14, 2028
July 14, 2028
August 14, 2028
September 14, 2028
October 16, 2028
November 14, 2028
December 14, 2028
January 15, 2029
February 14, 2029
March 14, 2029
April 16, 2029
May 14, 2029
June 14, 2029
July 16, 2029
August 14, 2029
September 14, 2029
October 15, 2029
November 13, 2029



The Underlying Index is calculated and published by Solactive AG ("Solactive"), and the name "Solactive" is a registered trademark of Solactive. The Underlying Index has been licensed for use by the Bank in connection with the Securities. The Securities are not sponsored, promoted, sold or supported in any other manner by Solactive and Solactive makes no representation or warranty, express or implied, regarding the advisability of investing in securities generally or the Securities in particular. Solactive does not guarantee the accuracy or completeness of the Underlying Index or the Target Index, any data included therein, or any data from which it is derived, nor has any liability for any errors, omissions, or interruptions therein.

All capitalized terms unless otherwise defined have the meanings ascribed to them in the Pricing Supplement.

Clients should evaluate the financial, market, legal, regulatory, credit, tax and accounting risks and consequences of the proposal before entering into any transaction, or purchasing any instrument. Clients should evaluate such risks and consequences independently of Royal Bank of Canada and the Dealers, RBC Dominion Securities Inc. ("RBC DS") and Richardson Wealth Limited, respectively. RBC DS is a wholly-owned subsidiary of the Bank. Consequently, the Bank is a related and connected issuer of RBC DS within the meaning of applicable securities legislation.

The Securities will not constitute deposits insured under the Canada Deposit Insurance Corporation Act or any other deposit insurance regime. The Securities are not fixed income securities and are not designed to be alternatives to fixed income or money market instruments.

An investment in the Securities involves risks. None of Royal Bank of Canada, the Dealers or any of their respective affiliates, associates, or any other person or entity guarantees that holders of Securities will receive an amount equal to their original investment in the Securities or guarantees that any return will be paid on the Securities (subject to the minimum amount payable at maturity of \$1.00 per Security) at or prior to maturity of the Securities. See "Risk Factors" in the base shelf prospectus and "Risk Factors" in the Pricing Supplement. Since the Securities are not principal protected and the Principal Amount will be at risk, you could lose substantially all of your investment.

® Registered trademark of Royal Bank of Canada

