

# Capital Markets

### RBC GLOBAL INVESTMENT SOLUTIONS

## RBC Solactive Canada Telecommunications 145 AR Index Callable Contingent Yield 8.49% Securities (CAD), Series 1403 Non-Principal Protected Security

7.0 year term

Performance linked to the Solactive Canada Telecommunications 145 AR Index Potential 8.49% coupon per annual period

75% protection barrier of Initial Index Level

Callable semiannually at 100% of Initial Index Level

## Subscriptions Close

on or about June 11, 2024

### **FUNDSERV**

RBC11151

## Autocall Observation Dates

June 13, 2025 and semiannually thereafter

This summary is qualified in its entirety by a pricing supplement (the "Pricing Supplement") and the base shelf prospectus dated March 15, 2024.

## www.rbcnotes.com

### **KEY TERMS**

Issuer:	Royal Bank of Canada
Issuer Credit Ratings:	Moody's: Aa1; S&P: AA-; DBRS: AA
Currency:	CAD
Minimum Investment:	50 Securities or \$5,000
Term:	Approximately 7.0 years
Principal at Risk:	The Securities are not principal protected.
Underlying Index:	The return on the Securities is linked to the performance of the Solactive Canada Telecommunications 145 AR Index (the "Underlying Index"). The Underlying Index is an adjusted return index that aims to track the gross total return performance of the Solactive Canada Telecommunications Index TR (the "Target Index"), subject to a reduction of a synthetic dividend of 145 index points per annum calculated daily in arrears (the "Adjusted Return Factor"). For the avoidance of doubt, the return on the Securities is linked to the Underlying Index and is not linked to the Target Index. The Closing Level on May 15, 2024 was 2,562.69. The Adjusted Return Factor divided by the Closing Level was therefore equal to 5.6581% on May 15, 2024. If an Autocall Redemption Event does not occur, over the term of the Securities the sum of the Adjusted Return Factor will be approximately 1,015 index points, representing 39.6068% of the Closing Level on May 15, 2024. For the calculation of the level of the Target Index, any dividends or other distributions paid on the constituent securities of the Target Index are assumed to be reinvested across all of the constituent securities of the Target Index. As of May 15, 2024, the annual dividend yield on the Target Index was 5.9717%, representing an aggregate dividend yield of approximately 50.0822% compounded annually over the term of the Securities, on the assumption that the dividend yield remains constant.
Issue Date:	June 18, 2024
Initial Index Level:	The Closing Level as published by the Index Sponsor on June 12, 2024.
Protection Barrier Level:	75.00% of the Initial Index Level.

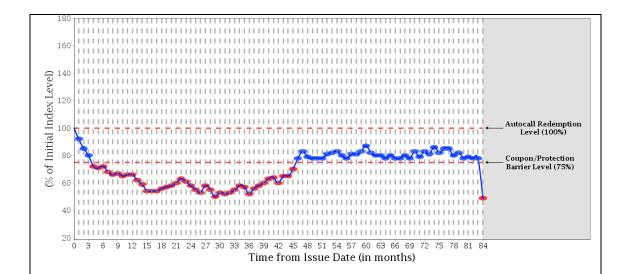
A final base shelf prospectus containing important information relating to the securities described in this document has been filed with the securities regulatory authorities in each of the provinces and territories of Canada. A copy of the final base shelf prospectus, any amendment to the final base shelf prospectus and any applicable shelf prospectus supplement that has been filed, is required to be delivered with this document. This document does not provide full disclosure of all material facts relating to the securities offered. Investors should read the final base shelf prospectus, any amendment and any applicable shelf prospectus supplement for disclosure of those facts, especially risk factors relating to the securities offered, before making an investment decision.

KEY TERMS CON	TINUED		
Coupon Barrier Level:	75.00% of the Initial Index Level.		
Final Index Level:	The Closing Level on June 12, 2031 (the "Final Valuation Date").		
Closing Level:	The official closing level of the Underlying Index as announced by the Index Sponsor for the relevant date, as determined by the Calculation Agent.		
Maturity Date:	June 17, 2031		
Observation Dates:	The dates set out below under the heading "Observation Dates", provided that if any Observation Date is not at Exchange Day, such Observation Date will be the next following day that is an Exchange Day, subject to the occurrence of an Extraordinary Event.		
Interest Payment Dates:	The dates set out below under the heading "Interest Payment Dates", subject to the occurrence of ar Extraordinary Event, and provided that (i) the Securities are not redeemed by the Bank as described below and (ii) if any Interest Payment Date is not a Business Day, such Interest Payment Date will be the first following day that is a Business Day. For greater certainty, the final Interest Payment, if any, will be made on the earlier of the Autocall Redemption Date (defined below), if any, and the Maturity Date.		
Interest Payments:	Interest payments, if any, on the Securities will be payable in arrears on each Interest Payment Date at a fixed interest rate of 0.7075% for each monthly period ending on an Interest Payment Date (an "Interest Period") in which a Digital Payout Event occurs.		
	If a Digital Payout Event does not occur on an Observation Date, no interest will be payable for the relevant Interest Period.		
Digital Payout Event:	If the Closing Level is greater than or equal to the Coupon Barrier Level on the relevant Observation Date, a Digital Payout Event will occur.		
Autocall Redemption Event:	If the Closing Level on an Observation Date immediately preceding an Autocall Redemption Date is greater than or equal to 100.00% of the Initial Index Level (the "Autocall Redemption Level"), an Autocall Redemption Event will occur. Following the occurrence of an Autocall Redemption Event, the Securities will be redeemed for an amount equal to the Principal Amount thereof (the "Autocall Redemption Amount") on the Autocall Redemption Date.		
Autocall Redemption Date:	The dates set out below under the heading "Autocall Redemption Dates", subject to the occurrence of an Extraordinary Event and provided that if any Autocall Redemption Date is not a Business Day, such Autocall Redemption Date will be the first following day that is a Business Day.		
Payment at Maturity:	If the Securities have not been previously redeemed, the amount payable on the Maturity Date (the "Final Redemption Amount") for each Security will be:		
	(a) if the Final Index Level is greater than or equal to the Protection Barrier Level, \$100; or (b) if the Final Index Level is less than the Protection Barrier Level, an amount equal to the Index Return, but in any event not less than \$1.00.		
Index Return:	$\$100 \times (X_f/X_i)$ , where:  " $X_i$ " means the Final Index Level, and " $X_i$ " means the Initial Index Level.		
Constituents of the Target Index:	Target Index	Constituent (shares of)	Ticker
	Solactive Canada Telecommunications Index TR	BCE Inc.	TSX: BCE
		Rogers Communications Inc.	TSX: RCI.B
		Telus Corporation	TSX: T
		Quebecor Inc.	TSX: QBR.B
Secondary Market:	Fundserv, RBC11151		
Secondary ivial Ret.	Generally, to be effective on a Busin	other time as may be established	need to be initiated by 2:00 p.m. (Toronto by Fundserv). Any request received after following Business Day.

Early Trading Charge Schedule:	If Sold Within the Following No. of Days from the Issue Date	Early Trading Charge (% of Principal Amount)
	1 – 45 days	3.00%
	46 – 90 days	2.75%
	91 – 135 days	2.50%
	136 – 180 days	2.00%
	181 - 225 days	1.50%
	226 - 270 days	1.00%
	Thereafter	Nil

Sample Calculations of Final Redemption Amount or Autocall Redemption Amount and Interest Payments: The following examples show how the return on the Securities would be calculated under different scenarios. These examples are included for illustration purposes only. The performance of the Underlying Index used in the examples is not an estimate or forecast of the performance of the Underlying Index or the Securities. The actual performance of the Underlying Index and the Securities will be different from these examples and the differences may be material. All examples assume that a holder of the Securities has purchased Securities with an aggregate Principal Amount of \$100 and that no Extraordinary Event has occurred. For convenience, each vertical line in the charts below represents both a hypothetical Observation Date and the next succeeding Interest Payment Date. Where applicable, dollar amounts are rounded to the nearest whole cent.

Example #1 — Loss Scenario with Payment on the Maturity Date at Less Than the Principal Amount



- Indicates Observation Dates on which the Coupon Barrier Level is breached; therefore no Interest Payment will occur on the related Interest Payment Date.
- Indicates Observation Dates on which there is a Digital Payout Event; therefore an Interest Payment will occur on the related Interest Payment Date.
- Solactive Canada Telecommunications 145 AR Index

In this scenario, the Closing Level is below the Autocall Redemption Level on all Observation Dates so the Securities would not be redeemed before the Maturity Date. The Closing Level is at or above the Coupon Barrier Level on 41 of the 84 Observation Dates. On the Final Valuation Date, the Final Index Level is below the Protection Barrier Level.

### (i) Interest Payments

Digital Payout Events occur on 41 of the 84 Observation Dates. Therefore, an Interest Payment would be payable for 41 Interest Periods on the applicable Interest Payment Date, for total Interest Payments of:

Principal Amount of Securities  $\times$  0.7075% per Interest Period  $\times$  41 Interest Periods

$$100.00 \times 0.7075\% \times 41 = 29.01$$

### (ii) Final Redemption Amount

In this example, the Initial Index Level  $(X_i)$  is 2,562.69 and the Final Index Level (Xf) is 1,255.72. Therefore, the Final Redemption Amount is as follows:

$$100.00 \times (X_f / X_i)$$
  
 $100.00 \times (1,255.72 / 2,562.69) = 49.00$ 

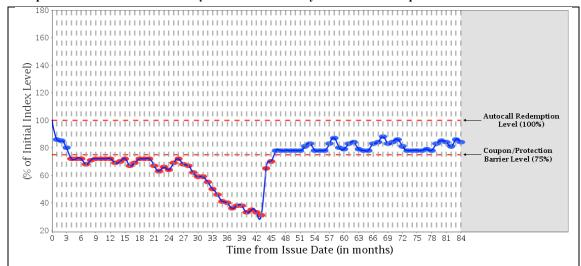
Therefore, the total amounts payable per Security from the Issue Date to the Maturity Date are:

- (a) Total Interest Payments: \$29.01
- (b) Final Redemption Amount: \$49.00
- (c) Total amount paid over the term of the Securities: \$78.01

The equivalent annually compounded rate of return in this example is -3.49%.

## Sample Calculations: (continued)

### Example #2 — Gain Scenario with Payment on the Maturity Date at the Principal Amount



- Indicates Observation Dates on which the Coupon Barrier Level is breached; therefore no Interest Payment will occur on the related Interest Payment Date.
- Indicates Observation Dates on which there is a Digital Payout Event; therefore an Interest Payment will occur on the related Interest Payment Date.
- Solactive Canada Telecommunications 145 AR Index

In this scenario, the Closing Level is below the Autocall Redemption Level on all Observation Dates so the Securities would not be redeemed before the Maturity Date. The Closing Level is at or above the Coupon Barrier Level on 42 of the 84 Observation Dates. On the Final Valuation Date, the Final Index Level is at or above the Protection Barrier Level.

#### (i) Interest Payments

Digital Payout Events occur on 42 of the 84 Observation Dates. Therefore, an Interest Payment would be payable for 42 Interest Periods on the applicable Interest Payment Date, for total Interest Payments of:

Principal Amount of Securities  $\times$  0.7075% per Interest Period  $\times$  42 Interest Periods  $\$100 \times 0.7075\% \times 42 = \$29.72$ 

#### (ii) Final Redemption Amount

In this example, the Final Index Level is greater than or equal to the Protection Barrier Level. Therefore, the Final Redemption Amount is \$100.00.

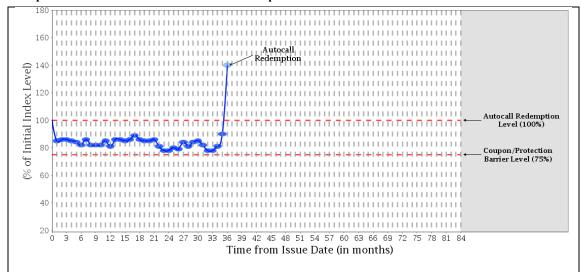
Therefore, the total amounts payable per Security from the Issue Date to the Maturity Date are:

- (a) Total Interest Payments: \$29.72
- (b) Final Redemption Amount: \$100.00
- (c) Total amount paid over the term of the Securities: \$129.72

The equivalent annually compounded rate of return in this example is 3.79%.

## Sample Calculations: (continued)

### Example #3 — Gain Scenario with Autocall Redemption Event



- Indicates Observation Date on which the Autocall Redemption Level is exceeded.
- Indicates Observation Dates on which there is a Digital Payout Event; therefore an Interest Payment will occur on the related Interest Payment Date.
- Solactive Canada Telecommunications 145 AR Index

In this scenario, the Closing Level is at or above the Autocall Redemption Level on the Observation Date that falls 36 months into the term of the Securities. This would constitute an Autocall Redemption Event and the Bank would redeem the Securities on the next succeeding Autocall Redemption Date. The Closing Level is at or above the Coupon Barrier Level on 36 Observation Dates prior to the Autocall Redemption Date.

### (i) Interest Payments

Digital Payout Events occur on each of the 36 Observation Dates. Therefore, an Interest Payment would be payable for each Interest Period on the applicable Interest Payment Date (including on the Autocall Redemption Date), for total Interest Payments of:

Principal Amount of Securities  $\times$  0.7075% per Interest Period  $\times$  36 Interest Periods  $\$100 \times 0.7075\% \times 36 = \$25.47$ 

### (ii) Autocall Redemption Amount

The Autocall Redemption Amount per Security is equal to \$100.00.

Therefore, the total amounts payable per Security from the Issue Date to the Autocall Redemption Date are:

- (a) Total Interest Payments: \$25.47
- (b) Autocall Redemption Amount: \$100.00
- (c) Total amount paid over the term of the Securities: \$125.47

The equivalent annually compounded rate of return in this example is 7.86%.

#### Initial Estimated Value:

The initial estimated value of the Securities on or about the date of the Pricing Supplement was \$93.46 per Security, which is less than the price to the public and is not an indication of the actual profit to the Bank or its affiliates. The actual value of the Securities at any time will reflect many factors and may be less than this amount. The initial estimated value of the Securities is an estimate only and does not represent a minimum price at which the Bank, RBC DS or any of our affiliates would be willing to purchase the Securities in any secondary market. We describe our determination of the initial estimated value in more detail in the Pricing Supplement.

Information Regarding the Observation Dates, Interest Payment Dates and Autocall Redemption Dates:

Observation Dates	<b>Interest Payment Dates</b>	Autocall Redemption Dates
July 15, 2024	July 18, 2024	-
August 14, 2024	August 19, 2024	-
September 13, 2024	September 18, 2024	-
October 15, 2024	October 18, 2024	-
November 13, 2024	November 18, 2024	-
December 13, 2024	December 18, 2024	-
January 15, 2025	January 20, 2025	-
February 12, 2025	February 18, 2025	-
March 13, 2025	March 18, 2025	-
April 15, 2025	April 21, 2025	<del>-</del>
May 14, 2025	May 20, 2025	-
June 13, 2025	June 18, 2025	June 18, 2025
July 15, 2025	July 18, 2025	-
August 13, 2025	August 18, 2025	-
September 15, 2025	September 18, 2025	-
October 15, 2025	October 20, 2025	-
November 13, 2025	November 18, 2025	-
December 15, 2025	December 18, 2025	December 18, 2025
January 14, 2026	January 19, 2026	<del>-</del>
February 12, 2026	February 18, 2026	-
March 13, 2026	March 18, 2026	-
April 15, 2026	April 20, 2026	-
May 13, 2026	May 19, 2026	-
June 15, 2026	June 18, 2026	June 18, 2026
July 15, 2026	July 20, 2026	-
August 13, 2026	August 18, 2026	-
September 15, 2026	September 18, 2026	-
October 14, 2026	October 19, 2026	-
November 13, 2026	November 18, 2026	-
December 15, 2026	December 18, 2026	December 18, 2026
January 13, 2027	January 18, 2027	<del>-</del>
February 12, 2027	February 18, 2027	-
March 15, 2027	March 18, 2027	-
April 14, 2027	April 19, 2027	-
May 13, 2027	May 18, 2027	-
June 15, 2027	June 18, 2027	June 18, 2027
July 14, 2027	July 19, 2027	-
August 13, 2027	August 18, 2027	-
September 15, 2027	September 20, 2027	-
October 13, 2027	October 18, 2027	-
November 15, 2027	November 18, 2027	-
December 15, 2027	December 20, 2027	December 20, 2027
January 13, 2028	January 18, 2028	<u>-</u>
February 15, 2028	February 18, 2028	<del>-</del>
March 15, 2028	March 20, 2028	<del>-</del>
- ,	-,	



May 15, 2028	May 18, 2028	-
June 14, 2028	June 19, 2028	June 19, 2028
July 13, 2028	July 18, 2028	-
August 15, 2028	August 18, 2028	-
September 13, 2028	September 18, 2028	-
October 13, 2028	October 18, 2028	-
November 15, 2028	November 20, 2028	-
December 13, 2028	December 18, 2028	December 18, 2028
January 15, 2029	January 18, 2029	-
February 14, 2029	February 20, 2029	-
March 14, 2029	March 19, 2029	-
April 13, 2029	April 18, 2029	-
May 15, 2029	May 18, 2029	-
June 13, 2029	June 18, 2029	June 18, 2029
July 13, 2029	July 18, 2029	-
August 15, 2029	August 20, 2029	-
September 13, 2029	September 18, 2029	-
October 15, 2029	October 18, 2029	-
November 14, 2029	November 19, 2029	-
December 13, 2029	December 18, 2029	December 18, 2029
January 15, 2030	January 18, 2030	-
February 13, 2030	February 19, 2030	-
March 13, 2030	March 18, 2030	-
April 15, 2030	April 18, 2030	-
May 15, 2030	May 21, 2030	-
June 13, 2030	June 18, 2030	June 18, 2030
July 15, 2030	July 18, 2030	-
August 14, 2030	August 19, 2030	-
September 13, 2030	September 18, 2030	-
October 15, 2030	October 18, 2030	<u> </u>
November 13, 2030	November 18, 2030	<u> </u>
December 13, 2030	December 18, 2030	December 18, 2030
January 15, 2031	January 20, 2031	-
February 12, 2031	February 18, 2031	-
March 13, 2031	March 18, 2031	-
April 15, 2031	April 18, 2031	-
May 14, 2031	May 20, 2031	-
June 12, 2031	June 17, 2031	-

The Underlying Index is calculated and published by Solactive AG ("Solactive"), and the name "Solactive" is a registered trademark of Solactive. The Underlying Index has been licensed for use by the Bank in connection with the Securities. The Securities are not sponsored, promoted, sold or supported in any other manner by Solactive and Solactive makes no representation or warranty, express or implied, regarding the advisability of investing in securities generally or the Securities in particular. Solactive does not guarantee the accuracy or completeness of the Underlying Index or the Target Index, any data included therein, or any data from which it is derived, nor has any liability for any errors, omissions, or interruptions therein.

All capitalized terms unless otherwise defined have the meanings ascribed to them in the Pricing Supplement.

Clients should evaluate the financial, market, legal, regulatory, credit, tax and accounting risks and consequences of the proposal before entering into any transaction, or purchasing any instrument. Clients should evaluate such risks and consequences independently of Royal Bank of Canada and the Dealers, RBC Dominion Securities Inc. ("RBC DS") and Richardson Wealth Limited, respectively. RBC DS is a wholly-owned subsidiary of the Bank. Consequently, the Bank is a related and connected issuer of RBC DS within the meaning of applicable securities legislation.

The Securities will not constitute deposits insured under the Canada Deposit Insurance Corporation Act or any other deposit insurance regime. The Securities are not fixed income securities and are not designed to be alternatives to fixed income or money market instruments.

An investment in the Securities involves risks. None of Royal Bank of Canada, the Dealers or any of their respective affiliates, associates, or any other person or entity guarantees that holders of Securities will receive an amount equal to their original investment in the Securities or guarantees that any return will be paid on the Securities (subject to the minimum amount payable at maturity of \$1.00 per Security) at or prior to maturity of the Securities. See "Risk Factors" in the base shelf prospectus and "Risk Factors" in the Pricing Supplement. Since the Securities are not principal protected and the Principal Amount will be at risk, you could lose substantially all of your investment.

® Registered trademark of Royal Bank of Canada

